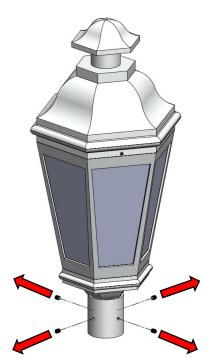
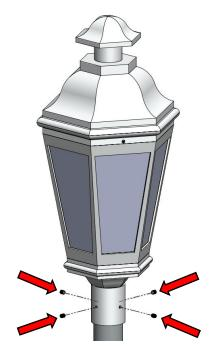
SRL-1-L Post Top Installation Instruction

All installation work must be performed by a qualified, certified electrician. Caution! Disconnect all power before installation.

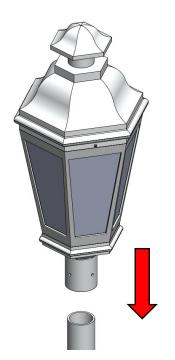
1. Remove (x4) set screws from Post Top provision.



2. Slip Post Top Fitter provision in pole.



4. Final assembly.





3. Fasten (x4) set screws to secure in place